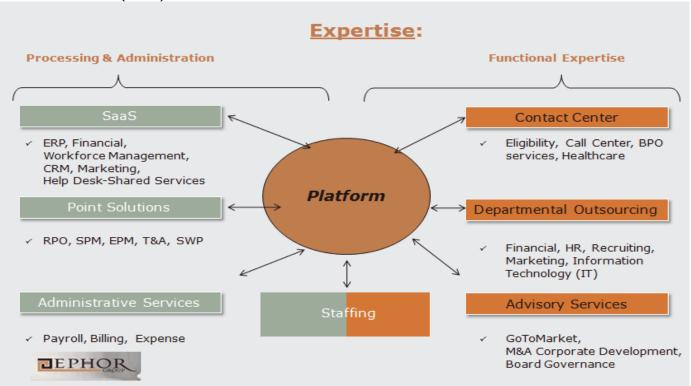




Vendor Evaluation and Selection from Ephor Group

Based on our expertise in the technology outsourcing arenas, Ephor Group, for a limited time, is offering complimentary support for technology sourcing including evaluation and selection as well as implementation advisory services.

Our expertise areas include outsourcing software, VAR solution providers, and technology enabled business services (TEBS).



Questions Answered by Ephor Group:

- I. <u>Opportunity</u>. Who are the key players, key providers? What are the trends and drivers, pricing intelligence, "Unit of One Economics" and other key criteria buyers should know before buying?
- II. <u>Landscape</u>. Who will be around in 3 years? Which providers have the best service? The best operating model? Also includes: history and satisfaction.
- III. **SWOT**. What are pros and cons of each?







Sourcing Advisory Sequence of Events:

Vendor Evaluation and Selection Best Practices

VEST Sequence of Events:

Step One:

Review Short-List of Best Alternatives: Typically a 15 to 30 minute Discussion.

Vendor Evaluation Selection Tools provided include:

- I. Short-list of providers
- II. Excel templates
- III. Research reports, use case presentations, and fact sheets.

		Soffront	Marketo	Genius	Eloqua	Pardot	Infusionsoft
Target Market Founded		_					_
Headquarters	_	_		_			_
Clients					200	50000000000	
	Very user		Can be	All the core	Social Media		TAGS section is
1103			customized.	functionality +	Integration		helpful for sales
					megration		
				Website Chat			person to know
			fit any situation.				how to follow-
			Social Media				up. Easy to use
Price/Costs							
Feature: Email Campaign Mgmt							
Feature: Lead Nurturing	YES_via apps		Yes Plus	YES	YES	YES	YES
Feature: Tracking and Analytics and							
Feature: Event Marketing			Yes		Progressive		YES
Feature: Mobile							
Feature: Social	Yes, media		Integrated with		Integrated with		NO
Feature: Chat							
Features for Sales Reps			Lead scoring	Trackable			Basic
Feature: Lead Scoring with workflow,			Very advanced	Yes, with SFDC.		Included	Can setup
communications, alerts, triggers				Workflow			progressive lead
				included- setup			tracking.
Integration Included and with whom?							
Question: Lead Duplication Protocol:	None manual		None manual	None manual	None manual	None manual	None manual
Question: Word Press Integration	Yes		Yes	Merin will	Yes		YES, majority of
Implementation and Setup	Online, set		There is setup,		There is setup,		Setup included,
Question: Differentation	Gets you leads,						
TCO			Requires a				
			marketing				

Step Two: Compare Pros, Cons, ROI, and key criteria.

	oducts & Capabilities								
	General Functions I Offerings	PeopleSu ategy	Paychex HR OnLine	People- Trak HB	Perfect Software	Sage Abra HRMS	Spectrum	UkiPro HR	Ve
				Essentials				l	
-	How the information was		Minimal City	Contined to	Filefort	Filtedout	Continedts	Contined by	Bo
	ascertained		Line Demo	discussion and	medicreate	questionnaire	discussion and	discussion and	
	astertamen		CHIPCHIO	vel-demo with	to confirm web	to confirm with	veli-demo with	product	2492
				54524	remark	rerearch	Despe	demokin	****
				In part	14000000	THE WALL	111,011	responsero	
								thirdpartsollers	
	Conculting Services Descond	Olivered in	N-MSM	N-MSM	Y - Wender	FI-Vendor	N - Weeder	N-MSM	N-N
	(Consuming Services (Seyona Femerication Support)	conjunction	N-mount	N - NOSON	Y - 980000	re-vendor	N - Vendor	P4-mosen	14-14
115	eamerication supports	with premiera							
		law ferna and							
		HE							
		consultansies							
10	twite at a Service (Saul)	¥	N-MSM	N-MSM	Y - Vendor	F4-Vendor	Y-MSM	V-MSM	Y-10
	P/Hosted	Y	Y-MSM	N-MSM	Y - Vendor	N - Vendor	N-MSM	Y-MSM	N-N
Bo h	fouse Licerse		N-MSM	Y-M6M	Y - Vendor	Y - Vendor	Y-MSM	Y-MSM	14 - 14
	comated Voitflow	¥	N-M9M	N - M504	Y - Workdon	Y - Vendor	Y-MSM	Y-M9M	Y - 6
Cm	place Sell Service	Y	Y-MSM	Y-MSM	Y - Vendor	Y - Vendor	Y-MSM	Y-MSM	Y-N
tria	Auger Self Service	¥	N-MSM	Y-MSM	Y - Vendor	Y - Vendor	Y - MSM	Y-MSM	Y-10
R»	or Practice t		N-MSM	N-MSM	N - Vendor	Y - Vendor	Y-MSM	N-MSM	24 - 5
Yes	nations for Metrics/Dashboard		NUMBER OF	NI - ANSAA	Y - Vendor	Y - Vendor	NI - MISAA	NU. MARKA	24 - 5-
	,								
D.	usiness Essential Self-S	Jameica Dre							
	coulting & On Boarding	Ter vice i it	_	_					_
P14									
_	Applicant Tracking	Ÿ	Y-MSM	Y-04504	Y - Wendon	Y - Yendor	Y - MSM Y - MSM	Y-MSM V-MSM	Y-1
_	Job Flequetons		N-MSM	Y-MSM	Y - Vendor	V - Vendor			Y-5
	Job Postings (internal and	Y	Y-MSM	Y-MSM	Y - Vendor	Y - Vendor	Y-MSM	Y-MSM	Y - 1
	esternal)								
	Jobnetenal	Y	N-MSM	N-MSM	Y - Wendon	Y - Vendor	N-MSM	V-MSM	Y - 5
	Search candidate pool	Y	Y-MSM	Y-M5M	Y - Vendor	Y - Yendor	Y-MSM	Y-M6M	Y-0
	Emalnotication	¥	N-MSM	Y-MSM	Y - Vendor	V - Vendor	V-MSM	V-MSM	Y-5
	Bull in interface to internet job	Y	N-MSM	Y-MSM	N - Wendor	Y - Vendor	N-MSM	Y-MSM	Y - 1
	boards (Monster, etc.)								
_	Online job application with	¥	N-MSM	Y-MIM	Y - Wondon	Y - Vendor	N-MIM	V-MSM	Y-N
	papeort for attaching								
	documents in any format								
	Nevergiogee "on-boarding"	Y	N-MSM	Y-MSM	Y - Wendor	Y - Vendor	Y-MSM	Y-MSM	Y-N
60.	nent Enrollment &		14 10000	1.1000	1.10095	1 1111921	1.10000	1110000	
-	Onen enrobrant	Ÿ	V-9696	N. 00500	Y - Wender	Y - Vendor	Y - M9900	V-00504	24.5
_	Denvitabiling	÷	N-MSM	N - 04504	Y - Vendor	Y - Vendor	V-M600	N-MSM	N-1
-	"Hittes Paythesh" (total	÷	Y-MSM	N: 00000	7 - Vendor	Y - Vendor	Y - MISM	N-MSM	24 - 5
	compensation)	,	1 - magazini	M - Lectricas	1 - 649901	1 - 4460004	A - Inches	Pa-mouses	24.10
	DESpensit enrolment	· ·	NUMBER OF	N. ANIAA	N - Vendor	Y - Vendor	N. WINA	N. MIN	24 - 5
-		- 1	N-MON	N-MIN	T - Torodor		N-MSM N-MSM	N-MSM	24.5
	Oathound calls to employees	Y	N-MSM	N-MSM	Y - Wendon	N - Yendor	N - MSM	N-MSM	N-D
	who need to excel with RFR								
_	integration								
100	ne & Attendance								
	Employee time clock.	Y	Y-MSM	N-MSM	N - Windon	V - Vendor	Y-M6M	Y-MSM	14 - 5-
	Department timesheets	Y	N-MSM	N-MSM	Y - Vendor	Y - Yendor	N-MSM	Y-M6M	24-0
	Workfow timesheet approval	Ÿ	N-MSM	N-MSM	Y - Vendor	Y - Vendor	Y-MSM	V-MSM	14-1-
	and roll-up to payroll								
_	Employee scheduling	Y	Y-MSM	N-MSM	N - Vendor	F4 - Vendor	Y - MSM	Y-MSM	24 - 5-
	Employee time of requests	Ÿ	Y MIGNA	N-MIM	Y - Wondon	Y - Vendor	Y-MISM	Y-MISM	24 - 5-
	Time off accrual and balance	÷	V-56556	Y-06500	Y - Vendor	Y - Vendor	Y - MRM	Y-56554	24.0
	viewing						FMACHAY		14-11
	NR sine entry capability	Y	N-MSM	N-MSM	N - Wendor	Y - Vendor	N-MSM	N-MSM	11-5
No.	aining Administration		- Account	12 17 19 19	14. 18190		12.1000	The state of the s	74.10
							Y - MISM	V-96504	24.5
110									
***	Training ti centrication	Y	Y-MSM	Y-MSM	Y - Worder	Y - Yendor	Y-MSM	Y-84584	N-D
_	Training ti certification tracking Employees can sign up for	Y	Y-MSM Y-MSM	Y-M6M	Y - Yendor Y - Yendor	Y - Vendor	Y-MSM	Y-04504	N-N

Step Three: Have Vendors provide "Use-Case" demos and complete scorecard ranking scoring system.

Criteria	Score	Hanking (H
Proven Experience in Industry Vertical	9	
Defined Vertical Solution Brochure/Solutions	5	High
Count of Clients (At Least 30 current)	3	Medium
Count of Client in Your Industry Vertical [At Least 3]	1	Low
Three Raving Fan References	0	
ndustry Reputation	0	
Financial Stability		
Recognition		
Company Site Bankings		
Methodology		
Fechnology Platform Capabilities	0	
Solution for Current Needs		
Solution for Future Needs		
Builder i Manager (Auto Responder based on rules)		
PPC Management		
Campaign Distribution (Email)		
Phone Best Practices		
SEO		
Blogging		
Social Media		
Landing Pages		
Lead tracking via Heb and Lead Management		
Lead Scoring		
Marketing Analytics		
Cost Benefit Analysis	0	
Setup		
Implementation		
Training		
Monthly Cost		
Total Cost		
ROI Expectations		
SLA's [Service Level Agreements]		
fit for Needed Solution	0	
Energy Experience		
Implementation		
Setup Cost		
Metrics		
Beporting		
Subject Matter Expertise		

*For solution providers and software players, we will create publishable industry reports as requested.







Ephor Group Focus Areas

We research, advise and monitor these outsourcing technology and service sectors.

Sector:	<u>Financial</u>	Human Resources	Information Technology	Sales & Marketing
Platform Providers:	ERP Financial Management	Payroll HRIS – HRMS	Cloud and/or Hosted ITSM	CRM Web
App Providers:	Expense Management Spend Management Time and Attendance Billings Reconciliation	Talent Acquisition Talent Management Workforce Optimization	Network Management Security Backup and Bus. Continuity Asset Management	PRM (Partner) SPM (Sales Performance and Compensation) Marketing (Automation, Lead Gen and Nurturing)
VAR Leaders:	ERP Implementation QuickBooks Support	HR Software Implementation Fractional HR Services	Software Implementation ITO Fractional IT Services	Software Implementation Outsourced Services Providers

The most common tools adopted in the marketplace by small businesses include:

<u>Solution</u>	Most Common Tools Used by SMBs		
Communication Tools	Microsoft Outlook, Google Apps, SharePoint, Social Networking Sites, Intranet		
Customer Relationship Management	SalesForce.com, Microsoft CRM, Zoho, SugarCRM, NetSuite, SalesLogix		
Marketing Automation	Hubspot, Eloqua, InfusionSoft, Pardot, Marketo		
Enterprise Resource Management	Microsoft Dynamics, QuickBooks Enterprise		
Financial Management	QuickBooks, Microsoft Dynamics, Peachtree		
Productivity	Basecamp, Google Apps, Microsoft Suite		
Security	McAffee, Norton, Zenith, Microsoft		
Storage	Dell, HP, EMC		
Workforce Management	ADP, Ceridian, Paychex		
Expense Management	Concur, SpringAhead, Nettime, ExpenseCloud		

Technology adoption findings among small and mid-market buyers:

- → Nearly 80% of small to medium bossiness outsourcing at least one function. The "big bang" approach has given way to a focused by function and/or deliverable scope as opposed to a "lift and shift."
- → Approximately 10% of the market evaluating outsourcing a new/additional function. While buyers continue to be cautious, the percentage of companies using outsourcing is growing, and the functions being outsourced are too.
- → 40% believe the value proposition of outsourcing is achievable or attained for their company.
- Overall, the market is characterized with national and regional software leaders and then highly fragmented implementation service providers. While competition is prevalent, regional leaders continue to strengthen their standing in their local markets through expansion and acquisitions. BestInClass performers have Gross Margins > 70% but Net Income (EBITDA) is single digits or zero (< 10% have multiyear contracts). < 10 % using offshore. The majority have started bundling of products and services, services and management, technology and services

While still evolving, BPO and technology platforms have been consolidated to a few major players paving the way for global, national and regional service providers to approach the mid-market. Adoption is increasing along with vertical specialization (i.e. focusing on healthcare dental practices, or restaurants or professionals) with the primary reason for buying being to bypass technology ERP upfront costs while gaining access to the capabilities and benefits of BPO.







Defining the Buyer for SaaS Technology Solutions & Implementation:

Today, the vast majority of business outsource some function(s) and administrative processes with the scope of services depending upon the company's maturity and complexity.

- I. Accordingly, BPO (business process outsourcing) and SaaS (software-as-a-service) has grown beyond providing tax services, bookkeeping, and receivables management to multi-process, multi-functional providers delivered via a SaaS platform.
- II. The demand drivers have shifted from license software to SaaS solutions, from cost savings to capability enabling solutions, and from functional specific to business-centric solutions.
- III. Adoption and utilization of software is improving based on the latest technologies ability to meet today's work requirements (one-click reporting and drill-down, mobile and tablet ready, etc.).

What will satisfy the needs of buyers is simplifying the technology and functional processes with a business-centric mindset. Common reasons for adopting technology include:

- + **Automation** of key processes:
 - Financial: billing and collection across online payment processing tied to bank and financial reporting integration which allows for better cash collection, cash management, and visibility.
 - o **Human Resources:** Streamline employee performance management, job and career development, talent acquisition, talent management, workforce optimization and workforce planning.
 - o Information Technology: Asset management, security and productivity.
 - Sales & Marketing: Improve revenue.
- + Efficiency of transactional processing from an average of \$15 per transaction to a few dollars.
- + Governance including regulatory compliance and **risk mitigation** (Leap into 3rd generation security, risk mitigation and governance practices!).
- + **Global features including embedded language**, **user preferences** regulatory compliance and reporting across global operations.
- + **Complex services such as revenue forecasting,** revenue-recognition complexities, total compensation reporting, global payroll capabilities, etc..
- Replaces "people dependent" model with a "process dependent" BPO model (P2P, O2C, R2R¹).
- + Personnel cost savings:
 - o Rather than hire and build fiefdom's, leverage outsourced partners people, technology investments, and expertise. i.e. rather than staff a department, hire on-demand a well oiled professional team with 15+ years average experience.
- + Shifts the burden and costs of technology upgrades from the buyer to the BPO provider.

Functions: Record to Report (R2R), Order to Cash (O2C), Source to Pay (S2P), Procure to Pay (P2P).







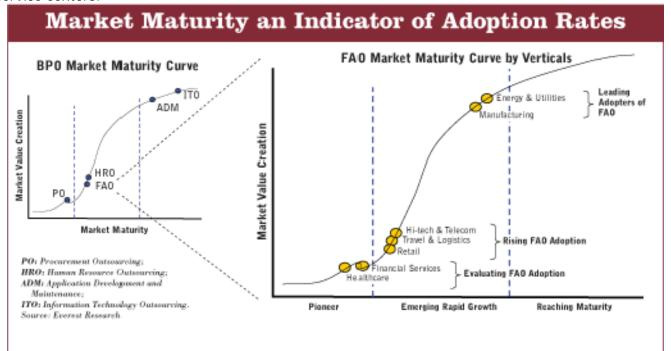
- + Replaces "fixed-cost" model with a flexible cost model.
- + Reduction in DSO, asset recovery, spending, slippage, mistakes.
- + Improvement in inventories and/or labor and job scheduling and costing.

Trends include:

- + Buyers continue to be cautious and **implementations are done via a phased** approach by module, process, or function one or two at a time.
- + The **hybrid pricing model** continues to become the dominant pricing model (annual retainer plus FTE-based pricing in combination with either transaction-based pricing models).
- + Beyond efficiency of operations, cost savings, and business process improvements, **buyers requirements include strategic support** in the areas of financial and operational analytics, capital and financing, and overall support of the new role and agenda of today's CFO including sourcing procurement, ITO, HRO, Risk, and other key functions.
- + Clients demanding more than labor cost arbitrage; SaaS platform plus analytics an upfront requirement along with broad scope of expertise and then point specific processes and functions delivered via a transaction based pricing model.

The State of Adoption and Utility:

The scope of outsourcing is growing and as technology evolves the cost to implement decreases. With the demand for efficiencies risen executives can meet their efficiency of operations requirements with shared service centers.









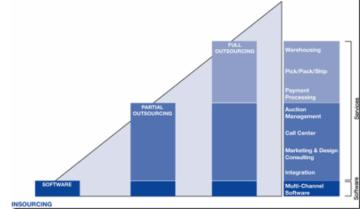
The Business Case for Buyers of BPO Solutions:

Over the past few years we have seen the BPO market expand as the ability to deploy BPO via SaaS coupled with companies adoption of more agile/flexible cost structures. Primarily, executives are turning to BPO solutions for:

- 1. Controls
- 2. Intelligence
- 3. Real-time KPIs, Knowledge, Analytics
- 4. Performance Capabilities
- 5. SaaS Platform

Today, by eliminating non-value added processes, automating key processes, and gaining access to resources as needed is key to profitability.

Every day more executives make the decision to outsource business process and functions. In fact, the average business outsources part or all of at



Real business benefits from outsourcing

beyond cost-reduction are still elusive for many

■ Very Effective ■ Somewhat Effective ■ Not Effective

Q. How effective have your current outsourcing initiatives been at achieving the following business

Reducing Operating Costs

Meeting compliance / regulatory

requirements
Supporting more effective operations at a

global level

Transforming / re-engineering processes

Gaining access to new business process

Gaining access to new technology Providing new and creative methods of achieving business value (innovation)

Forcing change into our business operations

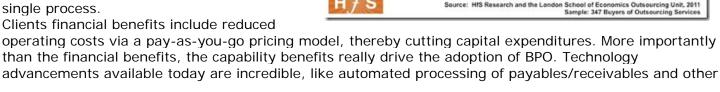
least two (2) business processes and/or functions. Furthermore, once executives make the decision to outsource the number of processes/functions expands as evidenced by a recent survey: Over 75 percent of the finance executives plan to expand their outsourcing programs in 2010 and over 85 percent of the finance executives are satisfied with the benefits from BPO².

Consistent with economic and competitive pressures, the market demand for BPO continues. Of course, the ROI depends on the exact situation and requirements; however, for emerging enterprises, the business case is compelling. Historically, companies had the option to buy an industry specific financial

management software, or they could invest in ERP (enterprise resource planning) software. The ERP included financial management software that cost hundreds of thousands (Sage, Microsoft) or millions (Oracle, SAP) in up-front costs, before counting the cost of implementation, setup, maintenance, training costs and process improvements.

Driving the adoption and use of BPO are the benefits of a variable pricing model delivered via a SaaS model, combined with technology capabilities and business process excellence deployed via F&A.

Companies can leverage a <u>SaaS BPO</u> <u>platform</u> to outsource an entire function or single process.



² WNS Annual CFO Survey 2010.



Ephor Group | 1 (800) 379-9330 | www.ephorgroup.com | 24 E. Greenway Plaza Suite 404 | Houston, TX 77046





processing event transactions (no internal human resource costs), or streamlined administration so that reports are generated automatically: the ability to provide operational and financial reporting dashboards and reports in near real-time. Today's BPO platform provides an alternative to building internal backoffice fieldoms before a company has the time and resources that are appropriate. In addition to gaining enterprise controls and intelligence, cost savings for every business are a priority. And it's even more import for service businesses that depend on their people to offload and automate transactional and routine tasks so that ALL current employees can focus on revenue and client related tasks and processes.

Not only are companies challenged with becoming more efficient to maintain the status quo, competition is eroding margins, globalization is causing changes in cost structures, and technology is either a hindrance or a helper.

Did you know that the average cost of internally processing a document is \$15 per invoice when done manually?

The Cost of Processing Transactions is Approaching Zero

Characterized by

Finance Process	Cost in the Average company	Cost in the Worst company	Cost in the World Class company		
A/R remittance processing	\$0.67	\$13.68	\$0.01		
P/R check processing	\$1.91	\$10.93	\$0.36		
A/P invoice processing	\$2.93	\$6.80	\$0.35		
Tracking fixed assets	\$4.05	\$19.10	\$0.16		
Expense report processing	\$6.05	\$25.75	\$0.27		
	Labor Cost per transaction				

Source: AICPA and the Hackett Group www.thehackettgroup.com

The chart is clear to business owners, the time and resources spent on processing transactions must be reduced! In the future, companies will spend less time processing and more time on the core business. Almost all of the transactional processing can be done by technology that did not exist 10 years ago.

> Companies will spend less time processing and more time on the core business.

- > Demand for real-time financial reports as well as non-financial reports and intelligence.
- World-class companies are able to close within one day.
- > Controls and financial reporting reduce risk, cost overruns/rework/errors/theft and variances.

Rising Costs of Processing:

- Average cost of \$15 per invoice done manually.
- > Almost all of accounting can be done by technology that did not exist 10 years ago.
- > Time spent processing transactions must be reduced!

Rising Complexities:

- Contingent workers make up a third of the workforce.
- Profitability depends on the success of client, job or project specific teams.
- Variances and changes in cash, contracts, and margins must be managed in real-time!

 $Sources: \underline{http://www.BPOtoday.com/BPO-today-resource-guide,} \underline{http://www.outsourcingsuppliers.com/e/everest.html}, Everest$ Group, Outsourcing Institute, http://www.globalservicesmedia.com/, Equaterra



^{**}Notice that the costs in the last column are very close to zero.